



thesenatorgroup.com



MOTE



STANDARD FEATURES (*Selected models only)

- Traditional carcass construction with multi density foam
- Fully upholstered
- Cast Aluminum frame
- · Plastic glides with leveling adjustment

• End arms

MATERIAL CONTENT

RECYCLED CONTENT

Components are constructed of the following

			10 000/
81.06%			12.00%
Plywood		Aluminum Castings	
	11.68%		4.00%
Aluminum Castings		Aluminum Extrusion	
	4.20%		1.00%
Aluminum Extrusion		Fabric	
	0.42%		
Nylon (30% glass)			
	2.10%		
Fabric			For more detail ple
	0.55%		
Polycarbonate			

DESIGN

Senator

Our team of talented in house designers are responsible for creating elegant, innovative furniture designs which not only look beautiful, but minimize the impact on the world around us.

MEET, RETREAT

Mote has been designed to provide a holistic solution when designing dynamic environments. Created as a complete lounge seating range, no detail is an afterthought, with every inch having been given careful consideration to eliminate dead space. The Mote family includes sofas, ottomans, screens and accessories, each linking seamlessly to each other to create a combination of rectilinear and curvilinear forms for beautiful yet defined spaces.

WANT TO KNOW MORE?

Our literature is available to download from our resource section on our website. For training notes, you can contact usmarketing@ thesenatorgroup.com or call +1 (419) 887 5806

A full range overview and the following resources are available on each product page of our website.

For quick inspiration and all the latest news, follow us on social @senator social.





CAD

Symbols

Ο

Images (High Res)

Environmental Data





WORKSPACES





Canopy





Retreat

Foot Stool

OPTIONAL FEATURES

• Frame fitted power units - 2x powered USB/TUF and 1x power outlet* • Two-tone upholstery

PERFORMANCE STANDARDS

• SCS-EC10.3-2014 v. 4.0 Indoor Advantage Gold

• Single arms -mid · Double arms - intermediate



Contains up to 17.00% of Recycled Material

RECYCLABILITY

The range is 99% recyclable




lease refer to individual EPA sheets.

They come from all over the world, but are based in our Design Center located in a quiet Lancashire village just outside the Ribble Valley. Our dedicated facility is over three floors which include studios, a materials test center and prototyping lab.

DIMENSIONS

OH-Overall Height OD-Overall Depth OW-Overall Width AH-Arm Height BH-Back Height SH-Seat Height SW-Seat Width SD-Seat Depth

OTTOMAN









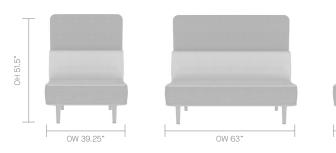


MOTE

DIMENSIONS

OH-Overall Height OD-Overall Depth OW-Overall Width AH-Arm Height BH-Back Height SH-Seat Height SW-Seat Width SD-Seat Depth

REAR SCREEN



REAR & SIDE SCREEN

51.5"

Н

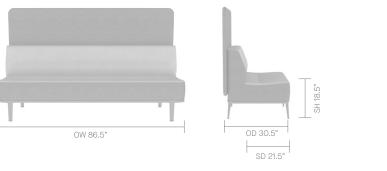
-





CANOPY







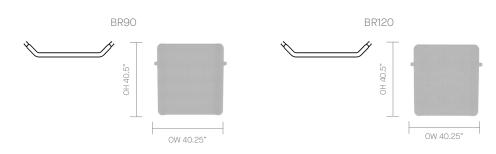
DIMENSIONS

OH-Overall Height OD-Overall Depth OW-Overall Width AH-Arm Height BH-Back Height SH-Seat Height SW-Seat Width SD-Seat Depth

RETREAT



BRIDGING SCREEN







Strata Oak



FOOTSTOOL



90° TWO LINK UNIT






MOTE

FINISH OPTIONS

· Cast Aluminum frame available in Black, Anthracite Gray or Light Gray

FRAME FINISHES



TFL FINISHES

Winter Oak

White

Light Gray

Urban Maple

Light Gray



Highland Oak



Denim

Color images above are for reference only. Please verify with actual color sample.

Standard feature Not available Optional feature	MTEOTO1 Single Seat Ottoman	MTEOTO2 Two Seat Ottoman	MTEOTO3 Three Seat Ottoman	90° Ottoman	MTEOT120 120° Ottoman	MTEOT2WC 90° Two way link unit
Weight						
Ottoman - Traditional carcass construction with multi density foam	•	•	•	•	•	•
Fully upholstered	•	•	•	•	•	•
Cast aluminum legs finished in Black textured powder coat *	•	•	•	•	•	•
Plastic glides with leveling adjustment	•	•	•	•	•	•
Cast aluminum frame available in Anthracite Gray or Light Gray	+ \$0	+ \$0	+ \$0	+ \$0	+ \$0	+ \$0
End arms						
Single arm - mid		+ \$234				
Double arms - intermediate			+ \$396			
1 x Front facing, frame integrated power unit - 2 x powered USB and 1 x power outlet	+ \$750	+ \$750	D	+ \$750	+ \$750	
2 x Front facing, frame integrated power unit - 2 x powered USB and 1 x power outlet		٦	+ \$1,400			
1 x Rear facing, frame integrated power unit - 2 x powered USB and 1 x power outlet	+ \$750	+ \$750	D			
2 x Rear facing, frame integrated power unit - 2 x powered USB and 1 x power outlet		D	+ \$1,400	+ \$1,400	+ \$1,400	
Two-tone upholstery (use the price for the highest grade of the fabric selected)	+ \$100	+ \$150	+ \$150	+ \$150	+ \$150	+ \$100
Please note that Mote is not suitable for upholstery in leather.					Ship	os Fully Assembled

All fabrics will be railroad stitched due to the size of the product.

* Click here to see available Finishes.

* Click here to see available Fabrics.

MOTE

Fabric Grade	0	1	2	3	4	5	6	7	8	9	А	В	COM	COL	
MTEOTO1 • Single seat ottoman	-	1,895	1,979	2,075	2,197	2,317	2,437	2,558	2,798	3,280	-	-	1,895 4.5 yds	-	
• Two seat ottoman	-	2,633	2,741	2,866	3,019	3,176	3,328	3,483	3,793	4,413	-	-	2,633 6.25 yds	-	
MTEOTO3 • Three seat ottoman	-	3.342	3.480	3,635	3,831	4,027	4,222	4,420	4,811	5,595	-	-	3,342 ^{8 yds}	-	
MTEOT90 • 90° angled ottoman	-	4,328	4,484	4,662	4,886	5,110	5,334	5,556	6,003	6,896	-	-	4,328 ^{7 yds}	-	T
MTEOT120 • 120° angled ottoman	-	4,436	4,616	4,822	5,082	5,337	5,596	5,852	6,369	7,399	-	-	4,436 7.25 yds	-	
• 90° two way link unit	-	1,895	1,979	2,075	2,197	2,317	2,437	2,558	2,796	3,280	-	-	1,895	-	
A, B = Leather													All prices lis	ted in US \$	
COM = Customers own	n Materia	I (yds)													

COL = Customers own Leather (sq ft.)

Linking Kit

MTE-LINK Optional linking kit available to link two adjacent Mote units together

To specify your soft seating...

1. Check the Standard Features and Finishes and select the Model you require

2. Select the Fabric Band for the fabric you are using this will give you the basic price per item

4. You now have the total cost and specification for Your Item

WORKSPACES

3. Select any Optional Extras or Alternative Finishes you require and add on any extra costs as shown per item

Standard feature Not available Optional feature	MTESF01 Single Seat Sofa	MTESF02 Two Seat Sofa	MTESF03 Three Seat Sofa	MTESF90 90° Sofa	MTESF120 120° Sofa	MTESF240 90° Sofa reversed	MTESF270 120° Sofa reversed
Weight							
Sofa - Traditional carcass construction with multi-density foam	٠	٠	•	•	•	٠	•
Fully upholstered	•	•	•	•	•	•	•
Cast aluminum legs finished in Black textured powder coat	•	٠	•	•	٠	٠	٠
Plastic glides with leveling adjustment	٠	•	•	•	•	٠	•
Cast aluminum frame available in Anthracite Gray							
or Light Gray	+ \$0	+ \$0	+ \$0	+ \$0	+ \$0	+ \$0	+ \$0
End arms	+ \$396	+ \$396	+ \$396				
Single arm - mid		+ \$236					
Double arms - intermediate			+ \$396				
1 x Front facing, frame integrated power unit - 2 x powered USB and 1 x power outlet	+ \$750	+ \$750		+ \$750	+ \$750		
2 x Front facing, frame integrated power unit - 2 x powered USB and 1 x power outlet		٦	+ \$1,400		٦	+ \$1,400	+ \$1,400
1 x Rear facing, frame integrated power unit - 2 x powered USB and 1 x power outlet	+ \$750	+ \$750				+ \$750	+ \$750
2 x Rear facing, frame integrated power unit - 2 x powered USB and 1 x power outlet			+ \$1,400	+ \$1,400	+ \$1,400		
Two-tone upholstery (use the price for the highest grade of the fabric selected)	+ \$100	+ \$150	+ \$150	+ \$150	+ \$150	+ \$150	+ \$150

Please note that Mote is not suitable for upholstery in leather.

All fabrics will be railroad stitched due to the size of the product.

* Click here to see available Finishes.

* Click here to see available Fabrics.

MOTE

Ships Fully Assembled

abric Grade	0	1	2	3	4	5	6	7	8	9	А	В	СОМ	COL	
MTESF01 • Single seat sofa	-	2,611	2,715	2,835	2,989	3,139	3,289	3,442	3,742	4,348	-	-	2,611 5.5 yds	-	
MTESFO2 • Two seat sofa	-	3,585	3,735	3,904	4,117	4,329	4,543	4,755	5,782	6,035	-	-	3,585 8.25 yds	-	
MTESF03 • Three seat sofa	-	4,644	4,838	5,057	5,331	5,607	5,883	6,157	6,706	7,806	-	-	4,644 11 yds	-	
MTESF90 • 90° angled sofa	-	6,581	6,822	7,097	7,441	7,783	8,128	8,471	9,158	10,532	-	-	6,581 9.5 yds	-	
MTESF120 • 120° angled sofa	-	6,757	7,023	7,326	7,703	8,080	8,458	8,837	9,593	11,103	-	-	6,757 8.25 yds	-	
MTESF240 • 90° angled sofa reversed	-	6,581	6,822	7,097	7,441	7,783	8,128	8,471	9,158	10,532	-	-	6,581 9.5 yds	-	
MTESF270 • 120° angled sofa reversed	-	6,757	7,023	7,326	7,703	8,080	8,458	8,837	9,593	11,103	-	-	6,757 8.25 yds	-	
A, B = Leather	Motoric	(vda)											All prices lis	ted in US \$	
COM = Customers own COL = Customers own I		., .													

To specify your soft seating...

1. Check the Standard Features and Finishes and select the Model you require

2. Select the Fabric Band for the fabric you are using this will give you the basic price per item

3. Select any Optional Extras or Alternative Finishes you require and add on any extra costs as shown per item

4. You now have the total cost and specification for Your Item

85

MTE-LINK Optional linking kit available to link two adjacent Mote units together

Linking Kit

 Standard feature Not available Optional feature 	MTEBSSO1 Single Seat Sofa With Rear Screen	MTEBSS02 Two Seat Sofa With Rear Screen	MTEBSSO3 Three Seat Sofa With Rear Screen	MTEBSS90 90° Angled Sofa With Rear Screen	MTEBSS120 120° Rear Screen
Weight					
Sofa - Traditional carcass construction with multi density foam	٠	•	•	٠	٠
Rear screens	•	•	•	•	•
Fully upholstered	٠	•	•	•	•
Cast aluminum legs finished in Black textured powder coat *	•	•	•	•	•
Plastic glides with leveling adjustment	•	•	•	•	•

Cast aluminum frame available in Anthracite Gray or Light Gray	+ \$0	+ \$0	+ \$0	+ \$0	+ \$0
End arms	+ \$396	+ \$396	+ \$396		
Single arm - mid		+ \$234			
Double arms - intermediate			+ \$396		
1 x Front facing, frame integrated power unit - 2 x powered USB and 1 x power outlet	+ \$750	+ \$750		+ \$750	+ \$750
2 x Front facing, frame integrated power unit - 2 x powered USB and 1 x power outlet			+ \$1,400		
1 x Rear facing, frame integrated power unit - 2 x powered USB and 1 x power outlet	+ \$750	+ \$750			
2 x Rear facing, frame integrated power unit - 2 x powered USB and 1 x power outlet			+ \$1,400	+ \$1,400	+ \$1,400
Two-tone upholstery (use the price for the highest grade of the fabric selected)	+ \$100	+ \$150	+ \$150	+ \$150	+ \$150

Please note that Mote is not suitable for upholstery in leather.

All fabrics will be railroad stitched due to the size of the product.

* Click here to see available Finishes.

* Click here to see available Fabrics.

Single seat sofa Rear Screen - 3,533 3,689 3,870 4,090 4,314 4,538 4,762 5,209 6,100 - - 3,533 - Image: Single seat sofa 8.75 yds - 3,533 - Image: Single seat sofa 8.75 yds - 4,776 - 3,533 - Image: Single seat sofa 8.75 yds - 4,776 - 4,776 - Image: Single seat sofa 13 yds - Image: Single seat sofa 13 yds - 6,029 - - Image: Single seat sofa 13 yds - Image: Single seat sofa 12,75 yds - Image: Single seat sofa 12,75 yds - Image: Single seat sofa 12,75 yds - Image: Single seat sofa 13,25 yds - Image: Single seat sofa 13,25 yds - Image: Single seat sofa 13,25 yds - Image: Single seat sofa 14,25 yds - Image: Sin	abric Grade	0	1	2	3	4	5	6	7	8	9	А	В	COM	COL	
Tree seat sofa Rear Screen - 4,776 5,005 5,265 5,592 5,918 6,224 6,570 7,224 8,528 - - 4,776 - 6,029 - - 6,029 - - 6,029 - - 6,029 - - 6,029 - - 8,842 - - 8,943 - - 8,842 - - 8,842 - - 8,943 <	MTEBSSO1 Single seat sofa Rear Screen	-	3,533	3,689	3,870	4,090	4,314	4,538	4,762	5,209	6,100	-	-		-	
Three seat sofa - 6,029 6,330 6,673 7,102 7,531 7,961 8,392 9,249 10,967 - - 6,029 - - 8,393 - - 8,393 - - 8,393 - - 8,393 - - 8,393 -	MTEBSSO2 Two seat sofa Rear Screen	-	4,776	5,005	5,265	5,592	5,918	6,244	6,570	7,224	8,528	-	-		-	
90° angled sofa - 8,842 9,227 9,667 10,217 10,768 11,317 11,878 12,964 15,163 - - 8,842 - 18.25 yds MTEBSS120 - 8,993 9,400 9,869 10,451 11,035 11,621 12,203 13,373 15,709 - - 8,993 - Image: Sofa Rear screen	MTEBSSO3 Three seat sofa Rear Screen	-	6,029	6,330	6,673	7,102	7,531	7,961	8,392	9,249	10,967	-	-		-	
120° angled sofa Rear screen - 8,993 9,400 9,869 10,451 11,035 11,621 12,203 13,373 15,709 8,993 -	MTEBSS90 90° angled sofa Rear screen	-	8,842	9,227	9,667	10,217	10,768	11,317	11,878	12,964	15,163	-	-		-	
	MTEBSS120 120° angled sofa Rear screen	-	8,993	9,400	9,869	10,451	11,035	11,621	12,203	13,373	15,709	-	-		-	

Ships Fully Assembled

COM = Customers own Material (yds)

COL = Customers own Leather (sq ft.)

Linking Kit

MTE-LINK Optional linking kit available to link two adjacent Mote units together

85

To specify your soft seating...

1. Check the Standard Features and Finishes and select the Model you require

2. Select the Fabric Band for the fabric you are using this will give you the basic price per item

3. Select any Optional Extras or Alternative Finishes you require and add on any extra costs as shown per item

4. You now have the total cost and specification for Your Item

WORKSPACES

All prices listed in US \$

Standard feature Not available Optional feature	MTEBSF01 Single seat sofa with rear and side screens		MTEBSF03 Three seat sofa with rear and side screens	MTEBCSL01 Single seat sofa with rear and left hand corner screen	MTEBCSR01 Single seat sofa with rear and right hand corner screen
Weight					
Sofa - Traditional carcass construction with multi density foam	•	•	•	•	•
Rear and side screens	•	•	•		
Rear and left hand corner screen with arm				•	
Rear and right hand corner screen with arm					•
Fully upholstered	•	•	•	•	•
End arms	•	•	•		
Cast aluminum legs finished in Black textured powder coat *	•	•	•	•	•
Plastic glides with leveling adjustment	•	•	•	•	•
Cast aluminum frame available in Anthracite Gray or Light Gray	+ \$0	+ \$0	+ \$0	+ \$0	+ \$0
Single arm - mid		+ \$234			
Double arms - intermediate			+ \$396		
2 x Bag/Coat hooks finished in satin chrome fitted to the outer left hand screen				+ \$130	
2 x Bag/Coat hooks finished in satin chrome fitted to the outer right hand screen					+ \$130
4 x Bag/Coat hooks finished in satin chrome fitted to left and right hand outer screens	+ \$260	+ \$260	+ \$260		
1 x Front facing, frame integrated power unit - 2 x powered USB and 1 x power outlet	+ \$750	+ \$750		+ \$750	+ \$750
2 x Front facing, frame integrated power unit - 2 x powered USB and 1 x power outlet			+ \$1,400		
1 x Rear facing, frame integrated power unit - 2 x powered USB and 1 x power outlet	+ \$750	+ \$750		+ \$750	+ \$750
2 x Rear facing, frame integrated power unit - 2 x powered USB and 1 x power outlet			+ \$1,400		
Two-tone upholstery (use the price for the highest grade of the fabric selected)	+ \$150	+ \$150	+ \$150	+ \$150	+ \$150

Please note that Mote is not suitable for upholstery in leather.

All fabrics will be railroad stitched due to the size of the product.

* Click here to see available Finishes.

* Click here to see available Fabrics.

Linking Kit

MTE-LINK Optional linking kit available to link two adjacent Mote units together

MOTE

Fabric Grade	0	1	2	3	4	5	6	7	8	9	А	В	СОМ	COL	
MTEBSF01 • Single seat sofa • Rear and side screens	-	5,522	5,745	6,002	6,321	6,639	6,959	7,277	7,919	9,196	-	-	5,522 11.75 yds	-	
MTEBSF02 • Two seat sofa • Rear and side screens	-	6,857	7,153	7,491	7,912	8,337	8,758	9,181	10,025	11,716	-	-	6,857 16.25 yds	-	
MTEBSF03 • Three seat sofa • Rear and side screens	-	8,132	8,505	8,932	9,463	9,996	10,530	11,062	12,127	14,256	-	-	8,132 20.75 yds	-	
MTEBCSL01 · Single seat sofa · Rear and left hand corner screen	-	4,681	4,878	5,102	5,385	5,667	5,959	6,231	6,793	7,920	-	-	4,681 10.5 yds	-	
MTEBCSRO1 • Single seat sofa • Rear and right hand corner screen	-	4,681	4,878	5,102	5,385	5,667	5,959	6,231	6,793	7,920	-	-	4,681 10.5 yds	-	Ę
A, B = Leather													All prices liste	d in US \$	
COM = Customers own	Material (y	ds)													

COL = Customers own Leather (sq ft.)

Ships Fully Assembled

To specify your soft seating...

1. Check the Standard Features and Finishes and select the Model you require

2. Select the Fabric Band for the fabric you are using this will give you the basic price per item

3. Select any Optional Extras or Alternative Finishes you require and add on any extra costs as shown per item

4. You now have the total cost and specification for Your Item

 Standard feature Not available Optional feature 	MTEBSF01SP Single seat with storage	MTEBSF10C Single seat sofa Canopy	MTEBSF10CSP Single seat with storage Canopy	MTEBSF2OC Double Seat with canopy	MTE-FST Footstool
Weight					
Sofa - Traditional carcass construction with multi density foam	•	•	٠	•	•
Fully upholstered	•	•	•	•	•
Cast Aluminum legs and Aluminum perimeter frame finished in Black textured powder \mbox{coat}^{\star}	•	•	•	•	
Plastic glides with levelling adjustment	•	٠	٠	•	
Plastic glides					•
Back and side screens with cast Aluminum linking brackets in black powder coat	•	•	•	•	
Hinged worksurface (RH) with incorporated 1 x power outlet, USB charging with 5 foot power cable - White	•		٠		
1" TFL top with a matching edge profile, available in Winter Oak, Strata Oak, Urban Maple, Highland Oak, Carini Walnut, and White	•		٠		
End arms		٠		•	
Cast aluminum frame available in Anthracite Gray or Light Gray	+ \$0	+ \$0	+ \$0	+ \$0	+ \$0
Single arm - mid	-	-	-	+ \$234	-
2 x Bag/Coat hooks finished in Satin Chrome fitted to left or right hand outer screens	-	-	-	-	-
4 x Bag/Coat hooks finished in Satin Chrome fitted to left or right hand outer screens	-	-	-	-	-
1x Front facing, frame integrated power unit - $2x$ powered USB and $1x$ power outlet	-	+ \$750	-	+ \$750	-
1 x Rear facing, frame integrated power unit - 2 x powered USB and 1 x power outlet	-	-	-	-	-
Two-tone upholstery (use the price for the highest grade of the fabric selected)	+ \$150	+ \$150	+ \$150	+ \$150	+ \$50
Felt glides	-	-	-	-	+ \$25

Please note that Mote is not suitable for upholstery in leather.

All fabrics will be railroad stitched due to the size of the product.

* Click here to see available Finishes.

* Click here to see available Fabrics.

MOTE

Fabric Grade	0	1	2	3	4	5	6	7	8	9	А	В	COM	COL	
MTE-BSF01SP • Single seat sofa • Storage • Rear and side screens	-	7,652	7,954	8,300	8,732	9,165	9,598	10,030	10,895	12,625	-	-	7.652 11.75 yds	-	
MTE-BSF10C • Single seat sofa • Canopy • Side Screens • End Arms	-	7,307	7,554	7,835	8,188	8,541	8,892	9,246	9,949	11,360	-	-	7.307	-	E
MTE-BSF10CSP • Single seat sofa • Canopy • Side Screens • Lift Up Table Storage	-	8,915	9,238	9,609	10,069	10,533	10,996	11,457	12,384	14,233	-	-	8,915 14.25 yds	-	F
MTE-BSF2OC • Two seat sofa • Canopy • Side Screens • End Arms	-	8,835	9,341	9,920	10,641	11,363	12,086	12,809	14,254	17,142	-	-	8,835 18.0 yds	-	E
MTE-FST • Footstool	-	891	917	947	985	1,022	1,061	1,098	1,173	1,325	-	-	891 2.25 yds	-	
A, B = Leather												All	prices listed	in US\$	
COM = Customers own Ma	aterial (yds	5)													

COL = Customers own Leather (sq ft.)

Ships Fully Assembled

To specify your soft seating...

1. Check the Standard Features and Finishes and select the Model you require

2. Select the Fabric Band for the fabric you are using this will give you the basic price per item

3. Select any Optional Extras or Alternative Finishes you require and add on any extra costs as shown per item

4. You now have the total cost and specification for Your Item

Standard feature	MTEBR90	MTEBR120	MTEMED01		MTEMEDTB12
Dot available Optional feature	90° Bridging Screen	120° Bridging Screen	Media Panel	Two Seat Table	Four / Six Seat Table
Weight					
Fully upholstered	•	•	•		Q
Screen attachment brackets in Black *	•	٠	•		
1" TFL top with a clear edge profile, available in White TFL \star				•	٠
Fully upholstered table support in fabric matching bridging screen				•	•
Table support base plate finished in Black textured powder coat *				•	•
Plastic glides				•	•
Integral vertical cable management - cable exit point below table	0		+ \$100		
Integral vertical cable management - cable exit point above table			+ \$100		0
Table edge profile can be stained in Solid Black, Espresso or Solid White	-	-		+ \$30	+ \$30
Table support base plate available in Anthracite Gray or Light Gray				+ \$0	+ \$0
TFL table top available in: Highland Oak, Urban Maple, White, Winter Oak, Strata Oak, Carini Walnut, Denim, Clay, Light Gray				+ \$0	+ \$0

Fabric Grade	0	1	2	3	4	5	6	7	8	9	А		В	COM	COL	
MTEBR90 • 90° bridging screen	-	1,260	1,324	1,394	1,484	1,573	1,661	1,753	1,931	2,287	7 -		-	1,260 3.5 yds	-	
MTEBR120 • 120° bridging screen	-	1,260	1,324	1,394	1,484	1,573	1,661	1,753	1,931	2,28	7 -		-	1,260 3.5 yds	-	
MTEMEDO1 • Media panel	-	1,480	1,543	1,614	1,705	1,792	1,882	1,971	2,148	2,508	3 -		-	1,480 3.5 yds	-	
		0	1	2	3	4	5	6	7	8	9	А	В	СОМ	COL	
MTE- MEDTB11 • Two seat table • TFL table top • Edge 44	29.5°	33 5 ⁻	1,743	1,790	1,842	1,909	1,974	2,041	2,106	2,239	2,502	-	-	1,743 2.25 yds	-	
MTE- MEDTB12 • Four / six seat table • TFL table top • Edge 44	29.5"	<u>ي</u> _	1,788	1,858	1,937	2,038	2,138	2,239	2,338	2,538	2,939	-	-	1 ,788 3.25 yds	-	

Accessories

MTE-WBF Magnetic dry whiteboard - front facing	295	(e-e)
MTE-WBR Magnetic dry whiteboard - rear facing	295	

Please note that Mote is not suitable for upholstery in leather.

All fabrics will be railroad stitched due to the size of the product.

* Click here to see available Finishes.

* Click here to see available Fabrics.



A, B = Leather COM = Customers own Material (yds)

MOTE

COL = Customers own Leather (sq ft.)

To specify your soft seating...

1. Check the Standard Features and Finishes and select the Model you require

2. Select the Fabric Band for the fabric you are using this will give you the basic price per item

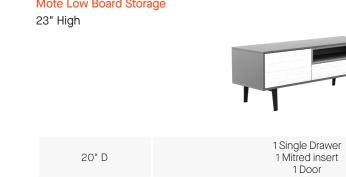
3. Select any Optional Extras or Alternative Finishes you require and add on any extra costs as shown per item

4. You now have the total cost and specification for Your Item

WORKSPACES

All prices listed in US \$

STORAGE: MOTE



Mote Low Board Storage

63" W


87" W



Available
 Not available




STATEMENT OF LINE



20" D	2 Single Drawers 1 Mitred Insert 2 Doors	1 Filing Drawer 1 Mitred insert 2 Doors	1 Drop Down 1 Mitred insert 2 Doors	20" D	3 Single Drawers 1 Mitred Insert 1 Door with fridge & wine rack
87" W	•	•	•	63" W	•

STATEMENT OF LINE

 Available 🔲 Not available



STORAGE: MOTE

MOTE STORAGE LOW BOARD



Storage Combinations – mitred insert as standard 63" combination options 1 x single drawer, 1 x door 87" combination options

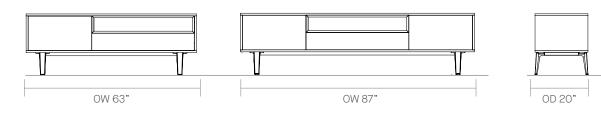
1 x single drawer, 2 x door

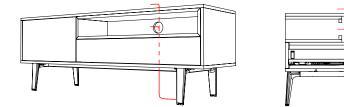
Grain Direction Grain direction side to side on all panels.

0H 23"

DIMENSIONS

20" Deep





Optional cable management





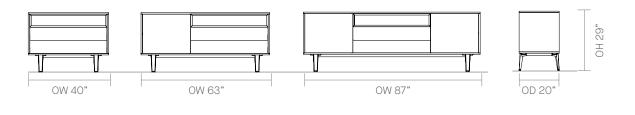
Storage Combinations - mitred insert as standard 40" combination options 2 x single drawer 1 x filing drawer 1 x drop down 63" combination options

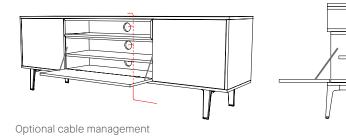
2 x single drawer, 1 x door 1 x filing drawer, 1 x door 1 x drop down, 1 x door

87" combination options 2 x single drawer, 2 x door 1 x filing drawer, 2 x door 1 x drop down, 2 x door

DIMENSIONS

20" Deep





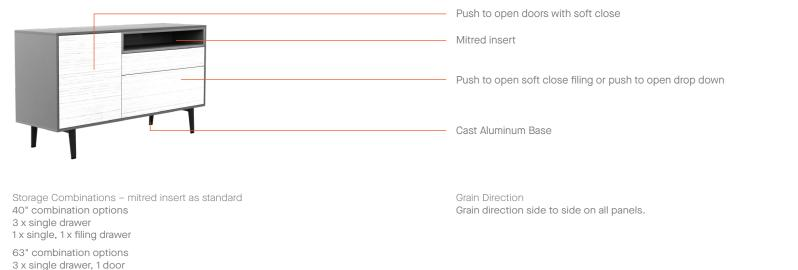
PRODUCT DETAIL

 Push to open doors with concealed hinge
 Mitred insert
 Push to open doors with soft close or push to open filing drawer with soft close or push to open drop down
 Cast Aluminum Base
Grain Direction Grain direction side to side on all panels.



STORAGE: MOTE

MOTE STORAGE HIGH BOARD



Low Board 23" High 1 Mitred Insert, 1 Single Drawer, 1 Door



Low Board 23" High 1 Mitred Insert, 1 Single Drawer, 2 x Doors

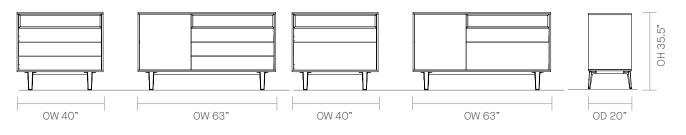


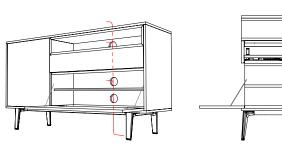
3 x single drawer, 1 door 1 x single, 1 x filing drawer, 1 x door 1 x single, 1 x drop down, 1 x door

87" combination options 3 x single drawer, 1 x door with fridge/wine rack 1 x single, 1 x drop down, 1 x door with fridge/wine rack

DIMENSIONS

20" Deep







Optional cable management

Optional fridge and wine rack

To specify your storage...

1. Select the Codes of the individual items you need to achieve your configuration

2. Choose Finishes where appropriate: 'top' finishes / frame color / fabric color

40" W

STORAGE: MOTE LOW BOARD

PRODUCT PRICING



STORAGE: MOTE SIDE BOARD

TFL

Leg Colors

		Width (inch)		
	40" W	63" W	87" W	
Mid Board 29" High 1 Mitred Insert, 2 Single Drawers	MSS402DWC 3,968 SEE NOTE 1	-	-	Code TFL
Mid Board 29" High 1 Mitred Insert, 1 Filing Drawer	MSS40DWC 3,591 SEE NOTE 1	-	-	Code TFL
Mid Board 29" High 1 Mitred Insert, 1 Drop Down	MSS40FC 3,423 SEE NOTE 1	-	-	Code TFL
Mid Board 29" High 1 Mitred Insert, 2 Single Drawers, 1 Door	-	MSS63DR2DWC 4,424 SEE NOTE 1	-	Code TFL
Mid Board 29" High 1 Mitred Insert, 1 Filing Drawer, 1 Door	-	MSS63DRDWC 4,095 SEE NOTE 1	-	Code TFL
Mid Board 29" High 1 Mitred Insert, 1 Drop Down, 1 Door	-	MSS63DRFC 3,611 SEE NOTE 1	-	Code TFL
Mid Board 29" High 1 Mitred Insert, 2 Single Drawers, 2 Doors	-	-	MSS872DR2DWC 5,323 SEE NOTE 1	Code TFL
Mid Board 29" High 1 Mitred Insert, 1 Filing Drawer, 2 Doors	-	-	MSS872DRDWC 4,990 SEE NOTE 1	Code TFL
Mid Board 29" High 1 Mitred Insert, 1 Drop Down, 2 Doors	-	-	MSS872DRFC 4,648 SEE NOTE 1	Code TFL
Finishes & Features Ava	Note 1: For porthole cable management a	add \$135	All prices listed in USD \$ Ships KD = Knock Down (Assembly Required)	

HD Highland Oak | UM Urban Maple | WH White | WK Winter Oak | SO Strata Oak | CW Carini Walnut | DN Denim | LY Clay | LG Light Gray

Black (Textured), Anthracite Gray, Light Gray

STORAGE: MOTE HIGH BOARD

40" W Mid Board MSH403DWC 35.5" High 4,616 1 Mitred Insert, 3 Single Drawers SEE NOTE 1 Mid Board MSH402DWC 4,321 35.5" High THE 1 Mitred Insert, 1 Filing Drawer, 1 Single Drawer SEE NOTE 1 MSH40FDWC Mid Board 3,622 35.5" High 1 1 1 1 Mitred Insert, 1 Drop Down, 1 Single Drawer SEE NOTE 1 Mid Board 35.5" High 1 Mitred Insert, 3 Single Drawers, 1 Door Mid Board 35.5" High 1 Mitred Insert, 1 Filing Drawer, 1 Single Drawer, 1 Door Mid Board 35.5" High 1 Mitred Insert, 1 Drop Down, 1 Single Drawer, 1 Door Mid Board 35.5" High I T 1 Mitred Insert, 3 Single Drawers, 1 Door with Fridge & Wine Rack Mid Board 35.5" High 1 Mitred Insert, 1 Single Drawer, 1 Filing Drawer, T 1 Door with Fridge & Wine Rack Mid Board 35.5" High 1 Mitred Insert, 1 Single Drawer, 1 Drop Down, 1 Door with Fridge & Wine Rack Note 1: For porthole cable managem To specify your storage...

- 1. Select the Codes of the individual items you need to achieve your configuration
- 2. Choose Finishes where appropriate: 'top' finishes / frame color / fabric color

PRODUCT PRICING

	Width (inch)		
	63" W	87" W	
	-	-	Code TFL
	-	-	Code TFL
	-	-	Code TFL
	MSH63DR3DWC 5,136 SEE NOTE 1	-	Code TFL
	MSH63DR2DWC 4,802 SEE NOTE 1	-	Code TFL
	MSH63DRFDWC 4,600 SEE NOTE 1	-	Code TFL
	MSH63DR3DWCD 7,682 SEE NOTE 1	-	Code TFL
	MSH63DR2DWCD 7,337 SEE NOTE 1	-	Code TFL
	MSH63DRFDWCD 7,082 SEE NOTE 1	-	Code TFL
nent a	dd \$135	All prices listed in USD \$ Ships KD = Knock Down (Assembly Required)	



Carini Walnut

Strata Oak



Winter Oak



Denim







Anthracite Gray



Black (Textured)

Color images above are for reference only. Please verify with actual color sample.







Urban Maple



White



Light Gray