SENATOR



thesenatorgroup.com

PAILO

STANDARD FEATURES (*Selected models only)

- Solid Ash sculpted legs
- Tooled Aluminum components
- Hidden frame attachments
- Leveling feet
- Scalloped cable access
- 1" TFL table tops (Edge 69), or 1" Laminate on ply tops (Edge 33)

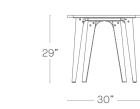
SPECIFIABLE FEATURES

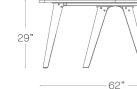
In-line or back to back frames

screens

- Hanging screens
- Single desk cloud screens (integrated modesty panel)
- Suspended lighting
- In-desk power modules for project tables
- Cable trays in accent colors

DIMENSIONS





Single desk

Back to back bench





Single executive desk Widths. 48" - 78" Depth. 30"

Stand alone desk Widths. 48" - 78" Depth. 30"





2 Person cluster Widths. 48" - 78" Depth. 62"



4 Person cluster



With every Senator design comes a great deal of thought. The design process starts way before pencil reaches paper, beginning with looking at you. We look at how you sit, reach, move and work to create a design which not only looks beautiful, but is a pleasure to use too.

Behind every Senator product is a fusion of intelligent thinking and innovative engineering to create products which support people whether they're focusing, collaborating, presenting or organizing.

PRODUCT SPECIFICATION

COMPLEMENTARY OPTIONS

- · Desk gantry for hanging
- · Adjustable drape screens
- Bench desk cloud screens
- · Wire under-desk storage caddy

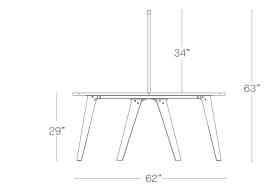
ACCESSORIES

- Monitor arms
- Electrical accessories

PERFORMANCE STANDARDS

Designed to conform to and where applicable is tested to the following standards:

• BIFMA X5.5 x2014



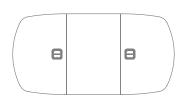
Back to back bench with gantry



2 Person in-line desk



Project table Widths. 96" - 192" Depth. 62"



Boat shaped project table Widths. 96" - 192" Depth. 72"

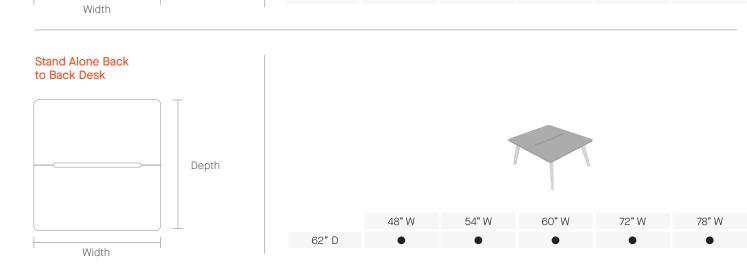
STATEMENT OF LINE

62" D

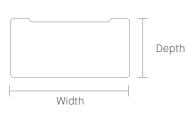
48" W

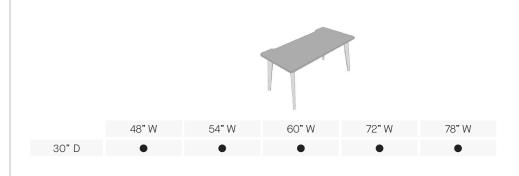
Depth

Available Not available PAILO SINGLE DESKS PAILO BACK TO BACK DESKS Single Desk Back to Back Desk Depth Starter desk Mid add on End desk Width 48" W 54" W 60" W 72" W 78" W 30" D Width

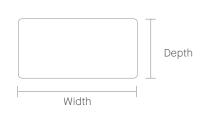








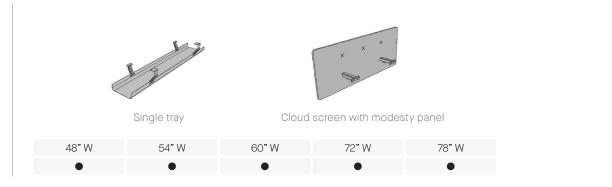




48" W 54" W 60" W 72" W 78" W 30" D



Single Desk Screens / Cable Trays



Wire Management

Back to Back Desk Screens

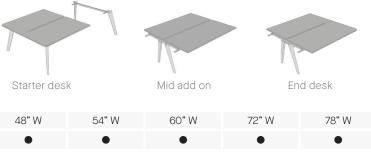
/ Cable Trays

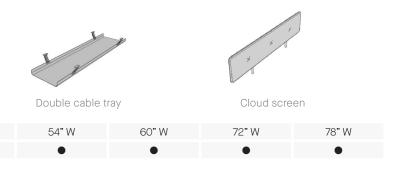


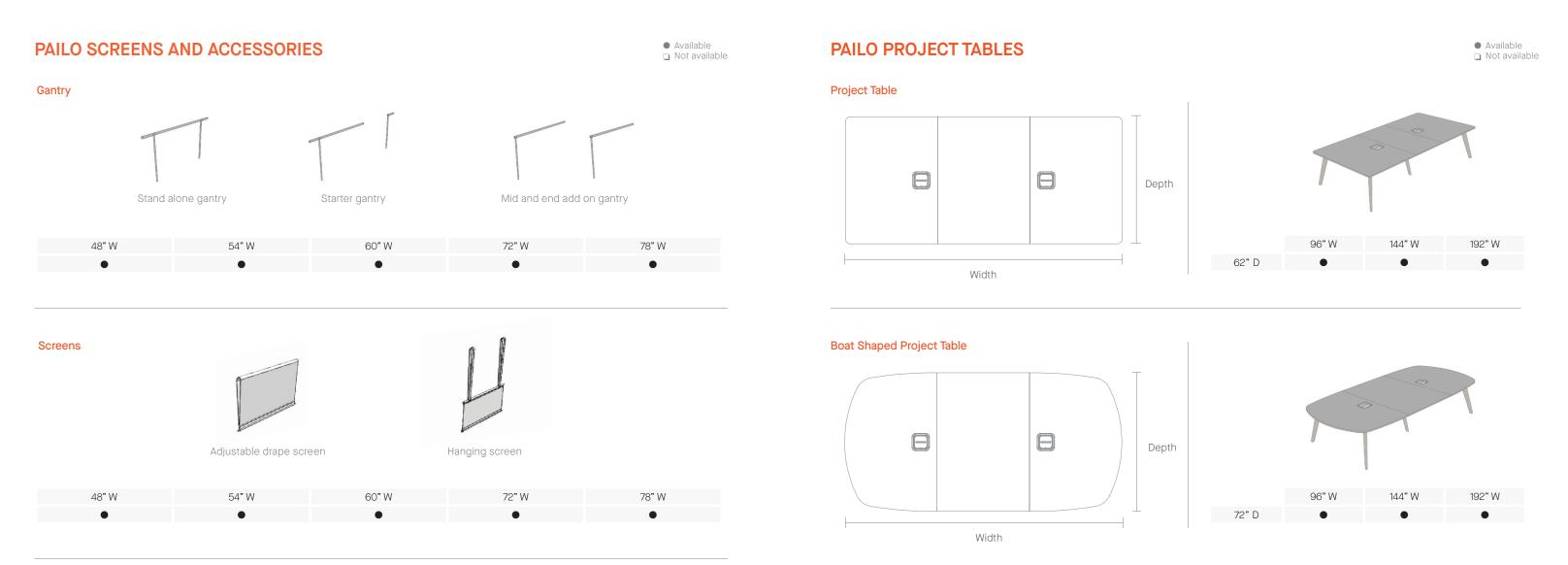
Vertical cable riser

STATEMENT OF LINE

 Available Not available







Accessories



Wire caddy

STATEMENT OF LINE

PAILO SINGLE DESK

MID ADD ON



Beams

Mid Add On

Beams connect the legs together and support the tops. The beams feature an extruded profile which can be used to attach accessories.

In-line desks are created by connecting an add on desk to a starter desk. You are able to link as many add on desks as necessary to complete your configuration.

End Add On

An End Add On desk is comprised of (1) mid leg, (2)

and all corresponding

beams, (1) end work surface

hardware and components.

Starter Desk

END ADD ON

A Starter Desk is comprised of (2) end legs, (2) beams, (1) starter work surface and all corresponding hardware.

WORK SURFACES

On single benches, one top is supplied per starter desk.

FRAMEWORK



End Legs Single end legs are for 30" deep tops. Each end leg has spigots protruding from the frame to allow the beam to be attachedinto place. Adjustable feet are standard.

Mid legs are used to connect starter desks and add-on desks. They have double sided spigots to attach beams to both sides and come with adjustable feet as standard.

SCREENS AND ACCESSORIES



Vertical Riser

An optional fabric vertical cable riser with zip opening is available to allow power cables to be taken neatly from the floor to the cable tray or directly to the work surface. The riser attaches to the cable tray and has a weighted wire base. Available in black fabric.


the screen.

Screen / Modesty Panel

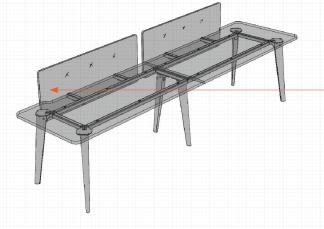
desk fed power.

Screens are also available to separate benches to allow for more private working. The screens for single desks extend below the desk surface to act as an integral modesty panel.

positioned along the tray for central desk or end



BENCH WITH SCREENS

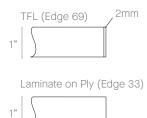








PRODUCT DETAIL

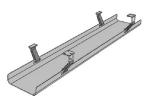


Pailo tops are available in 30" depth and lengths of 48", 54", 60", 72' and 78". Surfaces can be specified in TFL (Edge 69) or Laminate faced plywood.



Beams

Extruded Aluminum beams are used to connect the legs together. They bolt at each end to the spigots and also through to the top with a channel to hide the attachments. Beams come in widths of 48", 54", 60", 72' and 78".



Cable Trays Cable trays hang from the beams using leather straps. These allow for power blocks to be housed along with any wires or loose cables.



Cloud Screen with Modesty Panel

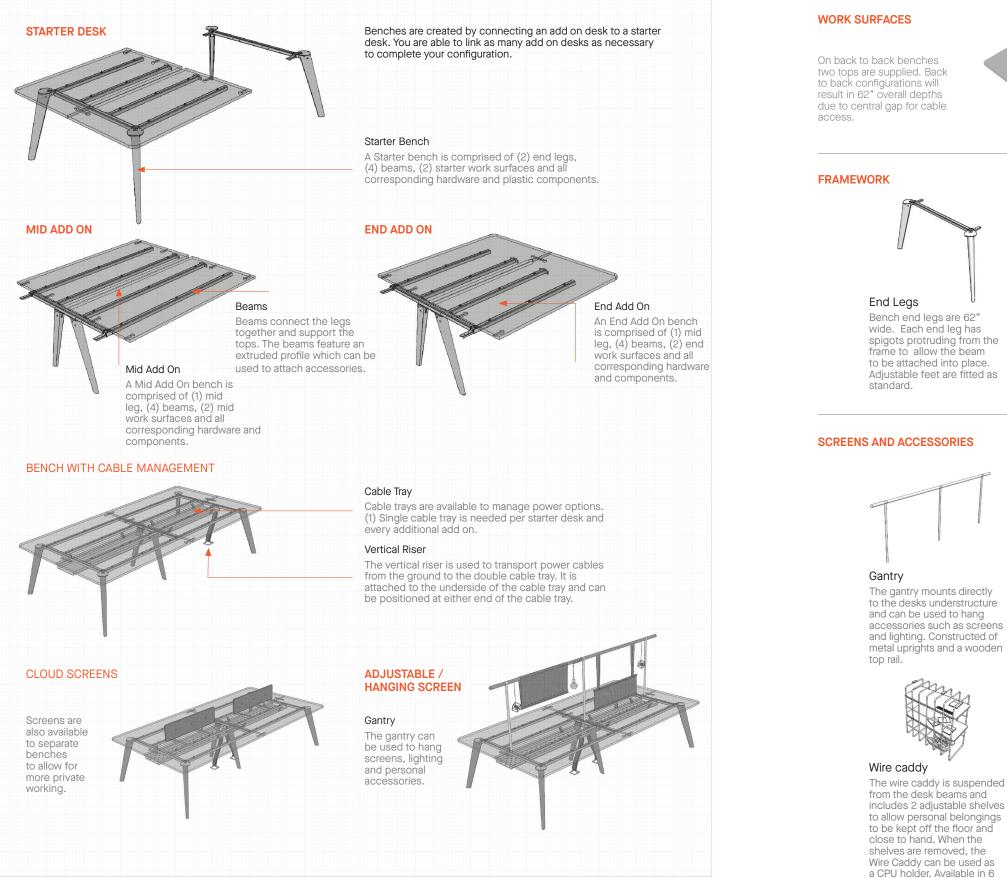
The cloud screen mounts directly to the desks understructure. The screens for single desks extend below the desk surface to act as an integral modesty panel. Cloud screens measure 40.5" from the floor to the top of



Above Desk Power

An optional above desk power module can be added for convenient power access. 2 power outlets, and 2 charging USB ports are included. Above desk power is available with a 10 foot 3 prong plug, or 10 foot hardwire infeed.

PAILO BACK TO BACK BENCH



WORK SURFACES

On back to back benches two tops are supplied. Back to back configurations will result in 62" overall depths due to central gap for cable



FRAMEWORK



End Legs

Bench end legs are 62" wide. Each end leg has spigots protruding from the frame to allow the beam to be attached into place. Adjustable feet are fitted as standard.

Mid Legs Mid legs are used to connect starter desks and add-on desks. They have double sided spigots to attach beams to both sides and come with adjustable feet as standard.

SCREENS AND ACCESSORIES

accessory colors.



gantry. The fabric screen is suspended and can be raised or lowered by the user depending on the



Vertical Riser

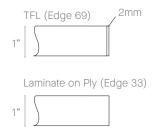
An optional fabric vertical cable riser with zip opening is available to allow power cables to be taken neatly from the floor to the cable tray or directly to the work surface. The riser attaches to the cable tray and has a weighted wire base. Available in black fabric.

Adjustable drape screen The adjustable drape

screen is for use with the amount of privacy desired.



PRODUCT DETAIL



Pailo tops are available in 62" depth and lengths of 48", 54", 60", 72' and 78". Surfaces can be specified in TFL (Edge 69) or Laminate faced plywood.





Beams

Extruded aluminum beams are used to connect the legs together. They bolt at each end of the spigots and also through the top with a channel to hide the fixings Beams are available to suit the table widths of 48", 54", 60", 72' and 78".



Cable Trays Cable trays hang from the beams from leather straps. These allow for power blocks to be housed along with any wires or loose cables.



Hanging screen

The hanging screen is for use with the gantry. The fabric screen is suspended via 2 bridle leather straps.



Cloud screen

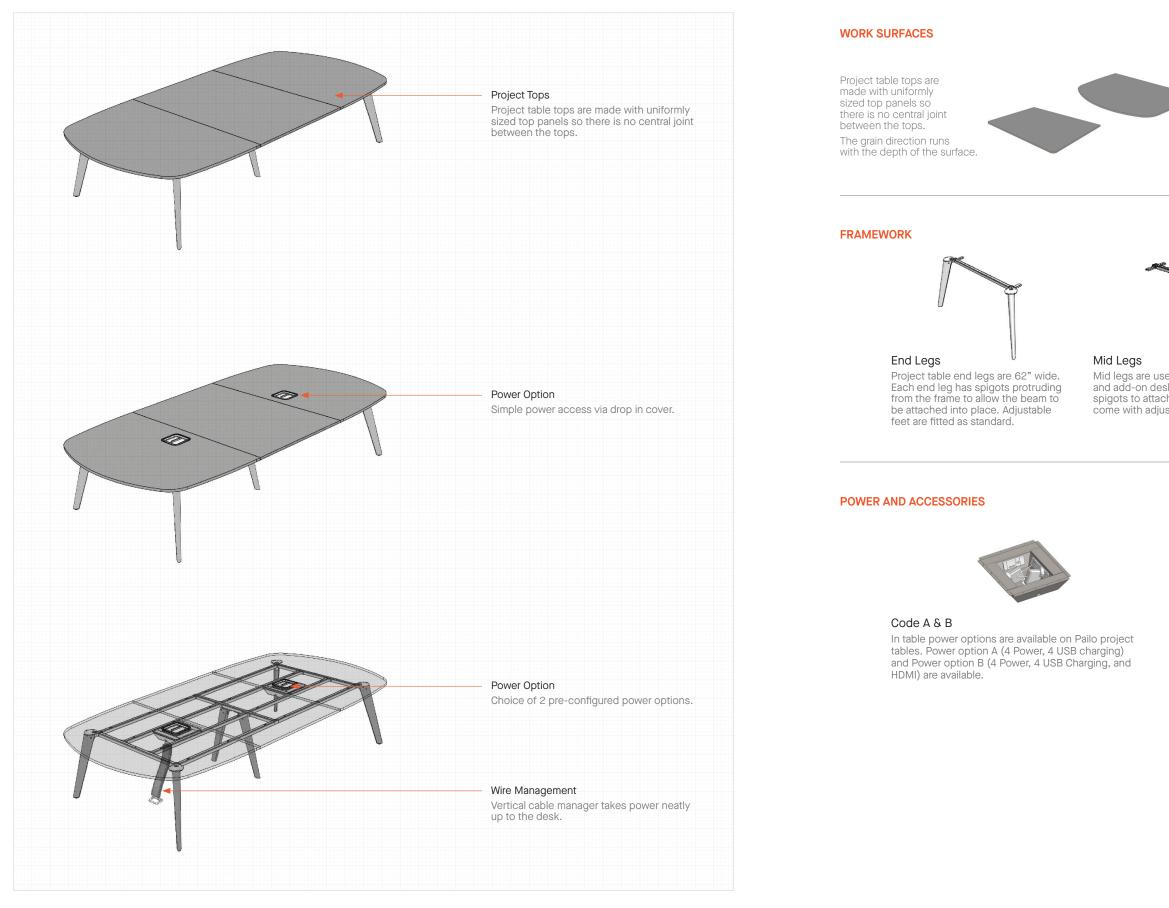
The cloud screen mounts directly to the desk frame. Screens feature an 'X' detail in the screen upholstery. Cloud screens measure 41" from the floor to the top of the screen.



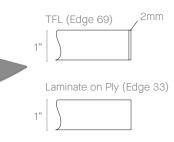
Above Desk Power

An optional above desk power module can be added for convenient power access. 2 power outlets, and 2 charging USB ports are included. Above desk power is available with a 10 foot 3 prong plug, or 10 foot hardwire infeed.

PAILO PROJECT TABLES



PRODUCT DETAIL



Project tables are available in 62" or 72" depth and lengths of 96", 144", and 192". Surfaces can be specified in TFL (Edge 69) or Laminate faced plywood.



Mid legs are used to connect starter desks and add-on desks. They have double sided spigots to attach beams to both sides and come with adjustable feet as standard.

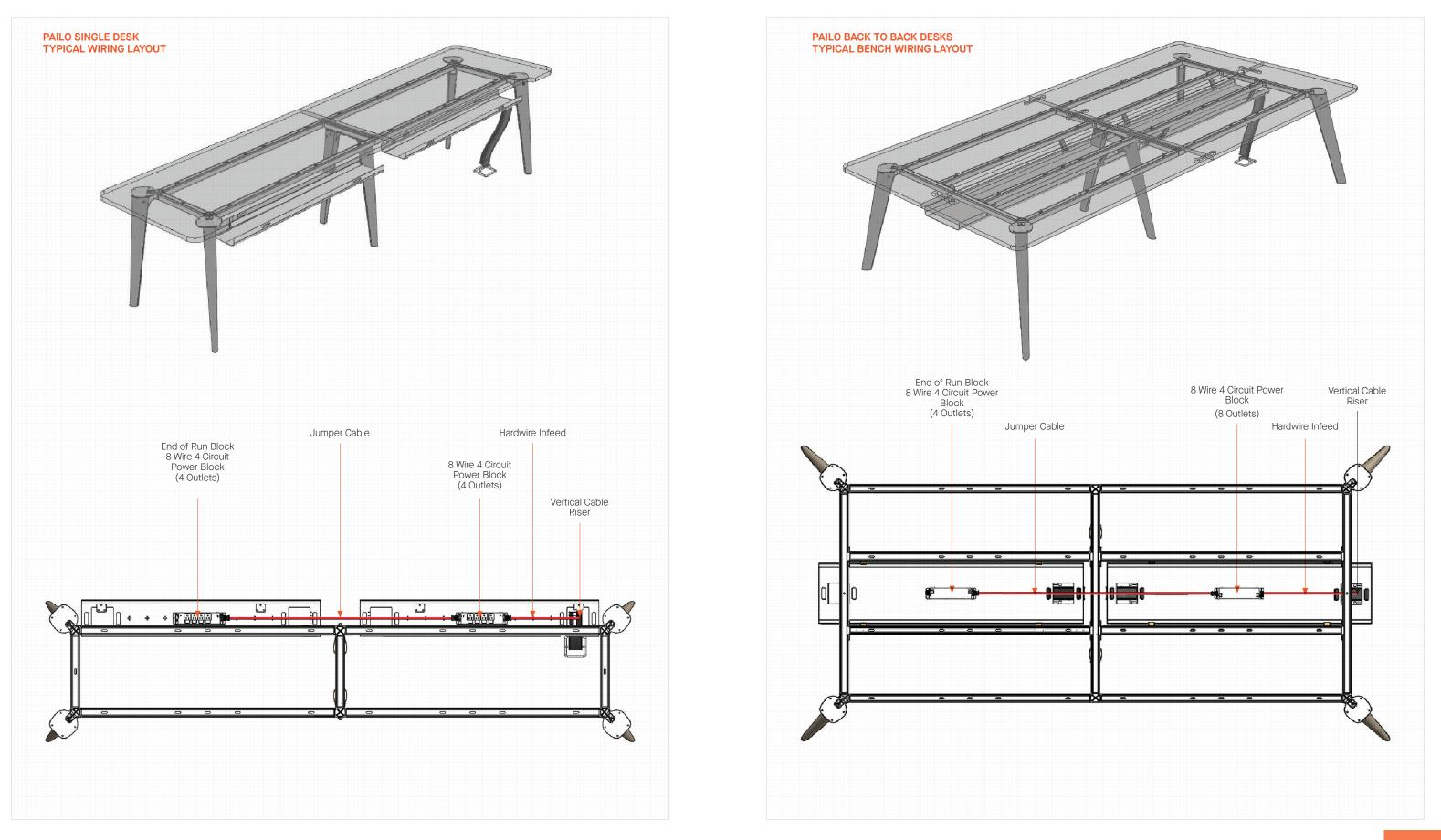


Beams

Extruded Aluminum beams are used to connect the legs together. They bolt at each end to the spigots and also through to the top with a channel to hide the attachments. Beams are available to suit the table widths of 96", 144" and 192".



In conjunction with the power units a range of accessories are available. The tray is included with each power unit option, a pen pot and an accessory box can be added if required.



WIRING DIAGRAM

PAILO SINGLE DESK

PAILO SINGLE DESK – Cable Management

	Width (inch)					
	48" W	54" W	60" W	72" W	78" W	
Executive Single 30" Depth	PLE4830 3,327 3,932	PLE5430 3,391 4,082	PLE6030 3,447 4,277	PLE7230 3,508 4,461	PLE7830 3,816 4,565	Code TFL (Edge 69) Laminate/Ply (Edge 33)
Single Stand Alone 30" Depth	PL4830S 3,327 3,932	PL5430S 3,391 4,082	PL6030S 3,447 4,277	PL7230S 3,508 4,461	PL7830S 3,816 4,565	Code TFL (Edge 69) Laminate/Ply (Edge 33)
Single Starter 30" Depth	PL4830 3,327 3,932	PL5430 3,391 4,082	PL6030 3,447 4,277	PL7230 3,508 4,461	PL7830 3,815 4,565	Code TFL (Edge 69) Laminate/Ply (Edge 33)
Single Add On Mid 30" Depth	PL4830MA 1,978 2,583	PL5430MA 2,024 2,712	PL6030MA 2,059 2,880	PL7230MA 2,102 3,055	PL7830MA 2,143 3,142	Code TFL (Edge 69) Laminate/Ply (Edge 33)
Single Add On End	PL4830EA 1,978 2,583	PL5430EA 2,024 2,712	PL6030EA 2,059 2,880	PL7230EA 2,102 3,055	PL7830EA 2,143 3,142	Code TFL (Edge 69) Laminate/Ply (Edge 33)

			Width (inch)			
	48" W	54" W	60" W	72" W	78" W	
Horizontal Cable Tray Single cable tray	PLCT48 360	PLCT54 380	PLCT60 401	PLCT72 421	PLCT78 442	Code Price
Vertical Cable Riser			PLVCM 262 SEE NOTE 1			Code Price
Cloud Screen with Modesty Panel	PLMS48 879 SEE NOTE 2	PLMS54 907 SEE NOTE 2	PLMS60 922 SEE NOTE 2	PLMS72 942 SEE NOTE 2	PLMS78 962 SEE NOTE 2	Code Price
	Note 1: Only for use with cable trays. Available in Black fabric. All prices listed in USD \$			5		

Note 2: Upholstered in Camira Blazer or Camira Synergy.

All prices listed in USD \$

Ships Semi-KD = Knock Down (Needs some assembly)

Finishes & Features Available...

TFL (Edge 69)	HD Highland Oak UM Urban Maple WH White WK Winter Oak SO Strata Oak CW Carini Walnut DN Denim LY Clay LG Light Grey
Laminates	Global Laminates
Frame Colors	Black White Pistachio Totally Orange Peacock Blue
Leg Colors	Matte Clear Finish Black Stain
Accessory Colors	Black White Pistachio Totally Orange Peacock Blue
Screen Fabrics	Camira Blazer Camira Synergy

To specify your desk...

- 1. Think through the configuration of Desk you require
- 2. Select the Codes of the individual items you need to achieve your configuration
- 3. Choose Finishes where appropriate: 'top' finishes / frame color / fabric color / acrylic color
- 4. Consider supporting product, screens, cable management and accessories


PRODUCT PRICING

Ships Semi-KD = Knock Down (Needs some assembly)

PAILO BACK TO BACK BENCH

PAILO BACK TO BACK BENCH – Cable Management





Note 1: Metal may be finished in Black, White, Pistachio, Totally Orange, Peacock Blue. All prices listed in USD \$ Note 2: Only for use with cable trays. Ships Semi-KD = Knock Down (Needs some assembly) Note 3: Upholstered in Camira Blazer or Camira Synergy.

All prices listed in USD \$ Ships Semi-KD = Knock Down (Needs some assembly)

Finishes & Features Available...

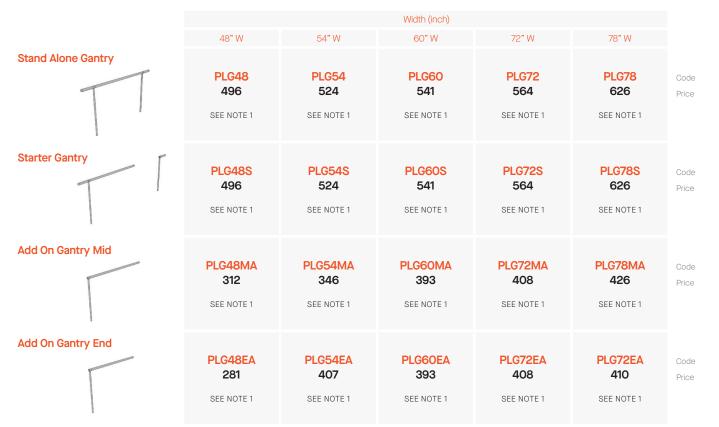
TFL (Edge 69)	HD Highland Oak UM Urban Maple WH White WK Winter Oak SO Strata Oak CW Carini Walnut DN Denim LY Clay LG Light Grey
Laminates	Global Laminates
Frame Colors	Black White Pistachio Totally Orange Peacock Blue
Leg Colors	Matte Clear Finish Black Stain
Accessory Colors	Black White Pistachio Totally Orange Peacock Blue
Screen Fabrics	Camira Blazer Camira Synergy

To specify your desk...

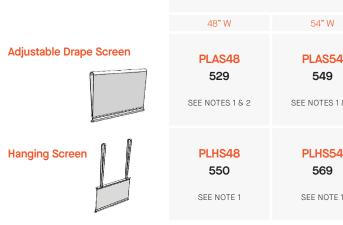
- 1. Think through the configuration of Desk you require
- 2. Select the Codes of the individual items you need to achieve your configuration
- 3. Choose Finishes where appropriate: 'top' finishes / frame color / fabric color / acrylic color
- 4. Consider supporting product, screens, cable management and accessories

PRODUCT PRICING

	Width (inch)			
	60" W	72" W	78" W	
54	PLDCT60 497 SEE NOTE 1	PLDCT72 527 SEE NOTE 1	PLDCT78 544 SEE NOTE 1	Code Price
	PLVCM 262 SEE NOTE 2			Code Price
	PLWC 442 SEE NOTE 1			Code Price
4	PLCS60 840	PLCS72 876	PLCS78 917	Code Price
1&3	SEE NOTES 1 & 3	SEE NOTES 1 & 3	SEE NOTES 1 & 3	



PAILO SCREENS AND LIGHTING



Note 1: Upholstered in Camira Blazer or Camira Synergy. Note 2: Metal may be finished in Black, White, Pistachio, Totally Orange, Peacock Blue

Note 1: Metal may be finished in Black, White, Pistachio, Totally Orange, Peacock Blue. Wood may be finished in Matte Clear or Black Stain. Finishes must be specified when ordering.

All prices listed in USD \$

Ships Semi-KD = Knock Down (Needs some assembly)

Finishes & Features Available...

TFL (Edge 69)	HD Highland Oak UM Urban Maple WH White WK Winter Oak SO Strata Oak CW Carini Walnut DN Denim LY Clay LG Light Grey
Laminates	Global Laminates
Frame Colors	Black White Pistachio Totally Orange Peacock Blue
Leg Colors	Matte Clear Finish Black Stain
Accessory Colors	Black White Pistachio Totally Orange Peacock Blue
Screen Fabrics	Camira Blazer Camira Synergy

To specify your desk...

- 1. Think through the configuration of Desk you require
- 2. Select the Codes of the individual items you need to achieve your configuration
- 3. Choose Finishes where appropriate: 'top' finishes / frame color / fabric color / acrylic color
- 4. Consider supporting product, screens, cable management and accessories

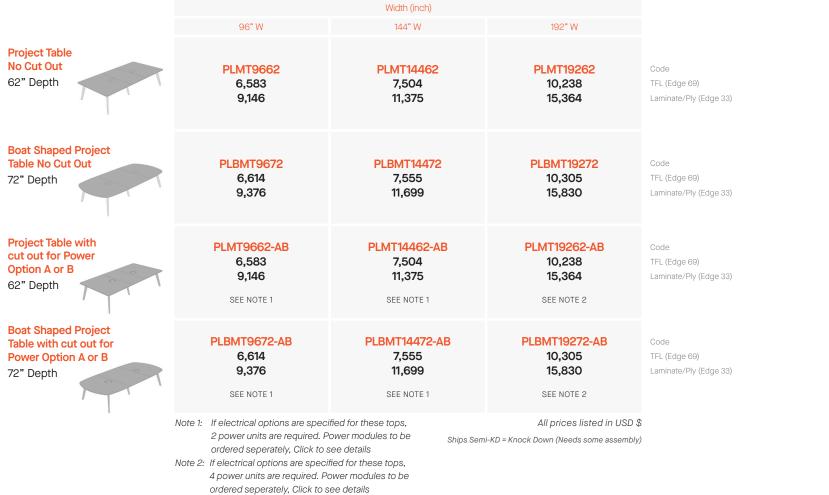
PRODUCT PRICING

	Width (inch)			
	60" W	72" W	78" W	
5 4 1&2	PLAS60 570 SEE NOTES 1 & 2	PLAS72 592 SEE NOTES 1 & 2	PLAS78 606 SEE NOTES 1 & 2	Code Price
4	PLHS60 596	PLHS72 613	PLHS78 630	Cod
E 1	SEE NOTE 1	SEE NOTE 1	SEE NOTE 1	

All prices listed in USD \$ Ships Semi-KD = Knock Down (Needs some assembly)

PAILO PROJECT TABLE POWER OPTIONS





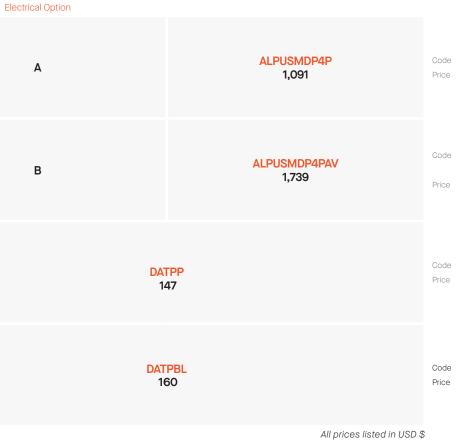
Power Module in Black In table Four power outlets Α 10 ft power cord with 3-prong plug **Power Module in Black** In table Four power outlets В • 1 HDMI Four powered USB • 10 ft power cord with 3-prong plug Pen Pot Only available in White Pen Box with Lid Accessory Only available in White

Finishes & Features Available...

TFL (Edge 69)	HD Highland Oak UM Urban Maple WH White WK Winter Oak SO Strata Oak CW Carini Walnut DN Denim LY Clay LG Light Grey
Laminates	Global Laminates
Frame Colors	Black White Pistachio Totally Orange Peacock Blue
Leg Colors	Matte Clear Finish Black Stain
Accessory Colors	Black White Pistachio Totally Orange Peacock Blue
Screen Fabrics	Camira Blazer Camira Synergy

To specify your desk...

- 1. Think through the configuration of Desk you require
- 2. Select the Codes of the individual items you need to achieve your configuration
- 3. Choose Finishes where appropriate: 'top' finishes / frame color / fabric color / acrylic color
- 4. Consider supporting product, screens, cable management and accessories



Ships Semi-KD = Knock Down (Needs some assembly)

PAILO ACCESSORIES

M2 Desk Mounted Adjustable Monitor Arm Please specify DC if desk clamped or CP for cable port fixed.	M2CLF17DC 638 SEE NOTE 1	M2CLF17CP 638 SEE NOTE 1	Code Price
Above Desk Power (3-Prong Plug) Above table White or Black Two power outlets 1 powered USB-A 1 powered USB-C 10 ft power cord with 3-prong plug 	AD 4	PSC 23 IOTE 2	Code Price
Above Desk Power (Hardwire) • Above table • White or Black • Two power outlets • 1 powered USB-A • 1 powered USB-C • 10 ft hardwire infeed		PSS 84	Code Price
	Note 1: All monitor arms are compatible with most flat screen Please ensure monitors have VESA mounting.	monitors. All prices listed in USD \$ Ships Semi-KD = Knock Down (Needs some assembly)	

Consult with the Sales Office for more details. Note 2: Available in White or Black. Please specify when ordering.

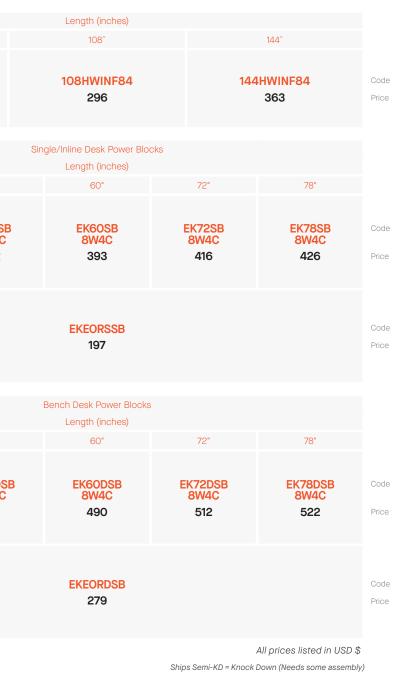
PAILO POWER

84 System Hardwire Infeeds. 8 wire 4 Circuit	72*	
For Single, Inline, and Bench desk power block options	72HWINF 231	84
	48"	54"
Single Desk Electrical Kit 1 x power block 4 x receptacles	EK48SB 8W4C	EK54SB 8W4C
1 x jumper cable	372	382
Single Desk End of Run Block 1 x power block 4 x receptacles		
Bench Desk Electrical Kit	48"	54"
1 x power block 8 x receptacles 1 x jumper cable	EK48DSB 8W4C 467	EK54DSI 8W4C 479
Bench Desk End of Run Block 1 x power block 8 x receptacles		

To specify your desk...

- 1. Think through the configuration of Desk you require
- 2. Select the Codes of the individual items you need to achieve your configuration
- 3. Choose Finishes where appropriate: 'top' finishes / frame color / fabric color / acrylic color
- 4. Consider supporting product, screens, cable management and accessories

PRODUCT PRICING













Winter Oak



Denim



CONTRASTING EDGE BANDS – For use on TFL (Edge 69) tops only






Ply Effect Edging

All TFL (Edge 69) tops come with a matching edge band as standard. Contrasting edge band can be specified. Please contact customer service if you require a contrasting edge band.





PAILO FINISHES

GLOBAL LAMINATES





Diamond Black



Storm



Oiled Walnut



Millennium Oak



Ebony







Brite White

Dark Chocolate



White Ash



Natural Ash







Chestnut Woodline



Smoky Brown Pear



Planked Coffee Oak

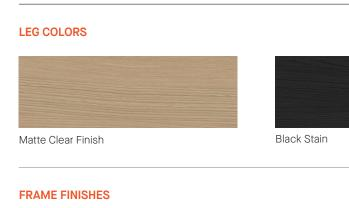
PAILO FINISHES

EDGE FINISHES – For use on Laminate (Edge 33) tops only



Ref Group Number 33

Clear (standard)









White

Totally Orange

Peacock Blue

FINISHES

1" Laminate (Edge 33) tops are finished with a square edge that is clear finished as standard.







1"

Pistachio

FINISHES

PAILO FINISHES

VERTICAL CABLE RISER FABRICS



Black

Color images above are for reference only. Please verify with actual color sample.



