The Cabana system can be designed and manufactured to your own specification, providing unrivalled solutions for individuals to work in privacy and isolation through to comprehensive meeting room environments.

OVERVIEW



94.5" x 94.5" Cabana Shell C13



94.5" x 118" Cabana Shell C16



94.5" x 157.5" Cabana Shell C22



118" x 118" Cabana Shell C20



118" x 157.5" Cabana Shell C27

Wall Options

- Fabric/ Solid Wall
- Back Painted
- \cdot Chinese Glazed
- Glazed Wall Manifest
- Glazed Wall
- \cdot Glazed Wall One
- Aero Wall One
- Aero Wall Two
- Aero Wall 0.5m Support
- Soft Wall

- Open Wall
- Benchtop
- Tech Wall w/ Worktop
- Tech Wall Fabric
- Tech Wall Back Painted Glass
- Sliding Cork Wall
- Sliding Dry Wipe Wall
- Machined Ply
- · Louvre Wall One
- · Louvre Wall

Ceiling Options

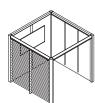
- Fabric Slat Ceiling
- Open Ceiling
- Centre LED Ceiling



DIMENSIONS

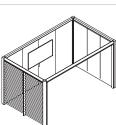
Cabana C13 Overall Height: 90

Overall Height: 90.5" Overall Width: 94.5" Overall Depth: 94.5"



Cabana C22

Overall Height: 90.5" Overall Width: 157.5" Overall Depth: 94.5"



Cabana C27

Overall Height: 90.5" Overall Width: 157.5" Overall Depth: 118"



Cabana C16

Overall Height: 90.5" Overall Width: 118" Overall Depth: 94.5"



Overall Height: 90.5" Overall Width: 118" Overall Depth: 118"





CABANA SHELL

Cabana Shell


94.5" x 94.5" (C13) 94.5" x 118" (C16) 94.5" x 157.5" (C22) 118" x 118" (C20) 118" x 157.5 (C27)

CABANA CEILING

Aluminium Slats (A)

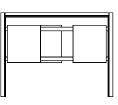


LED Panel (P)

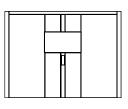


CABANA WALLS

Benchtop Wall (W)



Chinese Glazed (GC)



Cabana Shell Add-On

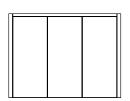
94.5" x 94.5" (X13) 94.5" x 118" (X16) 94.5" x 157.5" (X22) 118" x 118" (X20) 118" x 157.5" (X27)



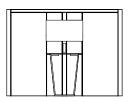
Open Ceiling (E)



Glazed Wall (G)



Glazed Wall One (G1)



CABANA WALLS

